Morningstar Overall Rating<sup>+</sup>★ ★ ★





1.BEA Union Investment Asian Strategic Bond Fund ("the Fund") is subject to general investment risk, Asian market concentration risk, emerging markets risk and currency risk

2. The Fund invests in debt securities and are subject to risks in interest rates, credit/counterparty, downgrading, below investment grade and non-rated securities, volatility and liquidity, valuation and sovereign debt and credit rating which may adversely affect the price of the debt securities.

3.The manager may at its discretion make distributions from income and/or capital in respect of the distributing classes of the Fund. Distributions paid out of capital amount to a return or withdrawal of part of the unitholder's original investment or from any capital gains attributable to that original investment. Such distribution may result in an immediate reduction of the net asset value per unit

4. In terms of currency hedged class units, adverse exchange rate fluctuations between the base currency of the Fund and the dass currency of the currency hedged class units may result in a decrease in return and/or loss of capital for unitholders. Over-hedged or under-hedged positions may arise and there can be no assurance that the currency hedged class units will be hedged at all times or that the manager will be successful in employing the hedge.

5.RMB is currently not a freely convertible currency as it is subject to exchange controls and restrictions. Non-RMB based (e.g., Hong Kong) investors are exposed to foreign exchange risk and there is no guarantee that the value of RMB against the investorsbase currencies (for example HKD) will not depreciate. Any depreciation of the RMB could adversely affect the value of investorsinvestments. 6. The Fund may use financial derivative instruments for hedging and investment purposes which may not achieve the intended purpose and may result in significant losses. Risks associated with derivative instruments include counterparty/ credit risk, liquidity risk, valuation risk, volatility risk and over-the-counter transaction risk. 7. Investors should not make an investment decision based solely on this material.

### **OBJECTIVE**

The Fund seeks medium to long term capital growth and regular income by primarily (i.e. at least 70% of its net assets value) investing in debt securities that are (a) denominated in Asian currencies, or (b) issued or guaranteed by Asian governments or entities which are incorporated in Asia or have significant operations or assets in, or derive significant portion of revenue or profits from Asia, and denominated in USD or other currencies including Asian currencies.

## **FUND POSITIONING**

• Flexible allocation in Asian investment grade/high yield bonds, diversifying into different Asian countries, sectors, and currencies.

### **FUND DETAILS**

Base Currency	US\$
Management fee	1.00% p.a.
Preliminary Charge	Up to 5.00%
Realization Charge	Currently waived
Dealing Frequency	Daily (HK Business days)
Fund Size	US\$ 101 Million

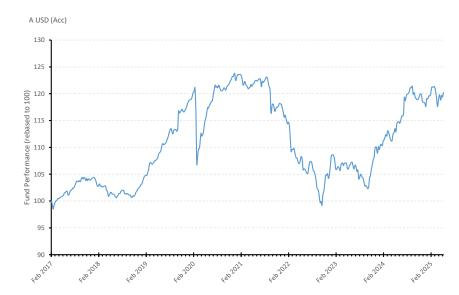
	NAV Per Unit	Launch Date
A USD (Acc)	US\$ 12.02	24 February 2017
A RMB Hgd (Acc)*	RMB 93.92	01 November 2021
A USD (Dis)	US\$ 7.50	24 February 2017
A HKD (Dis)	HK\$ 75.78	24 February 2017
A AUD Hgd (Dis)*	AU\$ 6.87	24 February 2017
A RMB Hgd (Dis)*	RMB 71.44	24 February 2017
A RMB (Acc)	RMB 100.39	01 August 2024

## **CODES**

	ISIN	Bloomberg
A USD (Acc)	HK0000319381	BEABAUA HK
A RMB Hgd (Acc)*	HK0000775913	BEASBAR HK
A USD (Dis)	HK0000319340	BEABAUD HK
A HKD (Dis)	HK0000319357	BEABAHD HK
A AUD Hgd (Dis)*	HK0000319365	BEAAAHD HK
A RMB Hgd (Dis)*	HK0000319373	BEAARHD HK
A RMB (Acc)	HK0000775905	BEAIASA HK

## **PERFORMANCE**

	Cumulative Performance %			Calendar Year Performance %			Volatility %				
	YTD	1 Year	3 Years	5 Years	Since Launch	2024	2023	2022	2021	2020	3 Years (Annualised)
A USD (Acc)	1.4	6.2	11.0	3.9	20.2	7.6	5.7	-11.8	-4.4	5.3	6.6
A RMB Hgd (Acc)*	0.2	1.2	0.9	N/A	-6.1	2.8	2.5	-11.6	0.6#	N/A	6.3
A USD (Dis)	1.4	4.5	9.3	2.6	15.2	6.1	5.5	-11.8	-4.2	5.2	6.4
A HKD (Dis)	2.4	4.8	9.2	3.7	16.3	5.5	5.7	-11.7	-3.9	4.9	6.4
A AUD Hgd (Dis)*	1.2	3.6	5.3	-2.2	4.9	4.9	3.8	-12.6	-4.8	4.1	6.4
A RMB Hgd (Dis)*	0.3	1.4	1.0	-1.0	14.1	3.0	2.4	-11.6	-2.0	6.5	6.3
A RMB (Acc)	-0.5	N/A	N/A	N/A	0.4	N/A	N/A	N/A	N/A	N/A	N/A



# **DIVIDEND**

	Dividend per Unit	Annualized Yield
A USD (Dis)	0.04010	6.4%
A HKD (Dis)	0.40100	6.4%
A AUD Hgd (Dis)*	0.03390	5.9%
A RMB Hgd (Dis)*	0.23300	3.9%





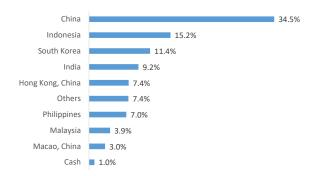




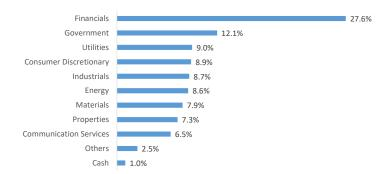


# **BEA Union**Investment

### **GEOGRAPHICAL ALLOCATION - BONDS**



### **SECTOR ALLOCATION - BONDS**



## **TOP HOLDINGS**

	Market	Weights
Petronas Capital Ltd 4.95% 03/01/2031	Malaysia	1.8%
Alibaba Group Holding Ltd 4.00% 06/12/2037	China	1.6%
Philippine Govt Intl Bond 5.50% 04/02/2035	Philippines	1.5%
Indonesia Asahan Aluminium 5.45% 15/05/2030	Indonesia	1.5%
JD.com Inc 4.13% 14/01/2050	China	1.2%
China Ping An Insurance 6.13% 16/05/2034	Hong Kong, China	1.2%
SF Holding Investment Ltd 2.88% 20/02/2030	China	1.2%
KEB Hana Bank 3.50% 00/01/1900	South Korea	1.2%
State Grid Corporation of China 2.13% 02/05/203	0 China	1.2%
Meituan 3.05% 28/10/2030	China	1.1%

\*Hgd: Hedged

+©2025 Morningstar. The rating is for Class A USD (Accumulating). The rating is for reference only and should not be construed as buy and sell recommendation of investment.

#Since launch till the 31 December of the same year.

^Please refer to the dividend notice available on website for dividend composition information and details. Dividend only applies to distributing classes and is not guaranteed. Past dividend record is not indicative of future dividend likely to be achieved. Annualised dividend yield = (dividend of the current month x 12) / last month end NAV x 100%. Please note that a positive distribution yield does not imply a positive return. Investors should not make any investment decision solely based on information contained in the table above. You should read the relevant offering document (including the key facts statement) of the fund for further details including the

Source: Lipper, BEA Union Investment Management Limited

Performance is calculated in the respective class of denominated currencies on a NAV to NAV basis. Gross income is re-invested. HKD/USD based investors are exposed to foreign exchange fluctuations.

## **SUMMARY STATISTICS**

Overall Portfolio					
Yield To Maturity	5.8%				
Average Credit Rating	BBB				
Investment Grade	82.7%				
Non-investment Grade	17.3%				
Duration	5.1 Years				

Month-end asset mixes may total greater than/less than 100% due to rounding. As such the values of the geographical and section allocation displayed may not total 100%.

Investments in the Fund are subject to investment risks, including the possible loss of the principal amount invested. For full details and risk factors of the Fund, please refer to the explanatory memorandum of the Fund. Investors should also read the explanatory memorandum of the Fund for detailed information prior to any subscription. The information contained herein is only a brief introduction to the Fund. Investors should be aware that the price of units may go down as well as up as the investments of the Fund are subject to market fluctuations and to the risks inherent in all investments. Past performance is not indicative of future performance. \\

The Fund has been authorised by the Securities and Futures Commission ("SFC") in Hong Kong, SFC authorisation is not a recommendation or endorsement of a scheme nor does it guarantee the commercial merits of a scheme or its performance. It does not mean the scheme is suitable for all investors nor is it an endorsement of its suitability for any particular investor or class of investors. This material and website have not been reviewed by the SFC in Hong Kong.

Issuer: BEA Union Investment Management Limited









