

1.BEA Union Investment China Bond Selection Fund (the "Fund") is subject to general investment risk, China market concentration risk, emerging market risk and currency risk

2. The Fund invests in debts securities or fixed income securities are subject to risks in interest rates, credit/counterparty, downgrading, volatility and liquidity, valuation and sovereign debt and credit rating risks which may adversely affect the price of the debt securities.

3. The Fund may invest significantly in below investment grade or non-rated debt securities, including high yield bonds, which are generally subject to lower liquidity, higher volatility and greater risk of loss of principal and interest than higher rated securities.

4. The manager may at its discretion make distributions from income and/or capital in respect of the distributing classes of the Fund. Distributions paid out of capital amount to a return or withdrawal of part of the unitholder's original investment or from any capital gains attributable to that original investment. Such distribution may result in an immediate reduction of the net asset value per unit. 5. In terms of currency hedged class units, adverse exchange rate fluctuations between the base currency of the Fund and the dass currency of the currency hedged class units may result in a decrease in return and/or loss of capital for unitholders. Over-hedged or under-hedged positions may arise and there can be no assurance that the currency hedged class units will be hedged at all times or that the

return and/or loss of capital for unitholicers. Over-nedged or under-nedged positions may arise and there can be no assurance that the currency nedged class units will be nedged at all times or that the manager will be successful in employing the hedge. 6.RMB is currently not a freely convertible currency as it is subject to exchange controls and restrictions. Non-RMB based (e.g. Hong Kong) investors are exposed to foreign exchange risk and there is no guarantee that the value of RMB against the investorsbase currencies (for example HKD) will not depreciate. Any depreciation of the RMB could adversely affect the value of investorsinvestments.

7.The Fund may use financial derivative instruments for hedging and investment purposes which may not achieve the intended purpose and may result in significant losses. Risks associated with derivative instruments include counterparty/credit risk, liquidity risk, valuation risk, volatility risk and over-the-counter transaction risk.

8. Investors should not make an investment decision based solely on this material.

#### OBJECTIVE

bonds

**FUND POSITIONING** 

The Fund is to seek medium to long term capital growth and regular income by primarily investing in China debt securities. It may invest flexibly in investment grade, below investment grade and/or non-rated debt securities.

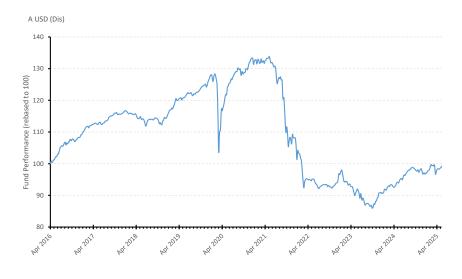
· Invested flexibly in China investment grade and high yield

• Active management of China bond portfolio and aims to

achieve stable income and capital growth

#### PERFORMANCE

	Cumulative Performance %				Calendar Year Performance %				Volatility %		
	YTD	1 Year	3 Years	5 Years	Since Launch	2024	2023	2022	2021	2020	3 Years (Annualised)
A RMB Hgd (Acc)*	1.3	2.6	-3.1	N/A	-13.7	3.5	-6.2	-12.3	0.2#	N/A	5.3
A USD (Dis)	2.4	5.6	4.3	-18.5	-0.8	6.6	-3.6	-12.7	-19.1	5.7	5.3
A HKD (Dis)	3.3	5.9	4.2	-17.6	0.3	6.0	-3.4	-12.7	-18.6	5.2	5.5
A AUD Hgd (Dis)*	2.3	4.9	0.6	-22.0	-9.1	5.1	-5.3	-13.0	-19.6	4.5	5.4
A RMB Hgd (Dis)*	1.2	2.4	-3.4	-21.1	0.4	3.3	-6.3	-12.3	-17.2	6.9	5.3



# Fund Size

FUND DETAILS Base Currency

Management fee

Preliminary Charge

Realization Charge

Dealing Frequency

	NAV Per Unit	Launch Date
A RMB Hgd (Acc)*	RMB 86.32	01 November 2021
A USD (Dis)	US\$ 5.3	22 April 2016
A HKD (Dis)	HK\$ 53.63	22 April 2016
A AUD Hgd (Dis)*	AU\$ 4.82	22 April 2016
A RMB Hgd (Dis)*	RMB 50.54	22 April 2016

US\$

1.20% p.a.

Up to 5.00%

US\$ 14 Million

Currently waived

Daily (HK Business days)

### CODES

	ISIN	Bloomberg
A RMB Hgd (Acc)*	HK0000775939	BEHYIAR HK
A USD (Dis)	HK0000288032	BEACYAU HK
A HKD (Dis)	HK0000288040	BEACYAH HK
A AUD Hgd (Dis)*	HK0000288057	BEACYAA HK
A RMB Hgd (Dis)*	HK0000288065	BEACYAR HK

#### **DIVIDEND**<sup>^</sup>

	Dividend per Unit	Annualized Yield
A USD (Dis)	0.02660	6.0%
A HKD (Dis)	0.26500	6.0%
A AUD Hgd (Dis)*	0.02210	5.5%
A RMB Hgd (Dis)*	0.14800	3.5%



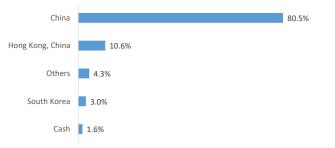
Scan QR code for fund literature

(852) 3608 0321 🌐 bea

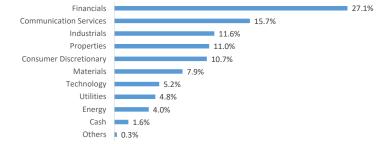




#### **GEOGRAPHICAL ALLOCATION - BONDS**



## **SECTOR ALLOCATION - BONDS**



#### **TOP HOLDINGS**

	Market	Weights
Alibaba Group Holding Ltd 4.00% 06/12/203	37 China	4.5%
AIA Group Ltd 4.95% 30/03/2035	Hong Kong, China	4.3%
Tencent Holdings Ltd 2.39% 03/06/2030	China	2.7%
Meituan 3.05% 28/10/2030	China	2.7%
China Cinda 2020 3.00% 20/01/2031	China	2.7%
BOC Aviation Ltd 3.00% 11/09/2029	China	2.1%
Tencent Holdings Ltd 2.88% 22/04/2031	China	2.0%
CNAC HK Finbridge Co Ltd 3.00% 22/09/203	0 China	2.0%
Baidu Inc 2.38% 23/08/2031	China	1.9%
Nanyang Commercial Bank Ltd 7 35% PERP	Hong Kong, China	1 9%

Nanyang Commercial Bank Ltd 7.35% PERP Hong Kong, China

#### \*Hgd: Hedged.

#Since launch till the 31 December of the same year.

^Please refer to the dividend notice available on website for dividend composition information and details. Dividend only applies to distributing classes and is not guaranteed. Past dividend record is not indicative of future dividend likely to be achieved. Annualised dividend yield = (dividend of the current month x 12) / last month end NAV x 100%. Please note that a positive distribution yield does not imply a positive return. Investors should not make any investment decision solely based on information contained in the table above. You should read the relevant offering document (including the key facts statement) of the fund for further details including the risk factors.

Source: Lipper, BEA Union Investment Management Limited

##The name of "BEA Union Investment China High Yield Income Fund " was changed to "BEA Union Investment China Bond Selection Fund " on 3 January 2023 with effect.

### SUMMARY STATISTICS

Overall Portfolio				
Yield To Maturity	6.0%			
Average Credit Rating	BBB+			
Investment Grade	83.0%			
Non-investment Grade	17.0%			
Duration	5.1 Years			

Performance is calculated in the respective class of denominated currencies on a NAV to NAV basis. Gross income is re-invested. HKD/USD based investors are exposed to foreign exchange fluctuations.

Month-end asset mixes may total greater than/less than 100% due to rounding. As such the values of the geographical and section allocation displayed may not total 100%.

Investments in the Fund are subject to investment risks, including the possible loss of the principal amount invested. For full details and risk factors of the Fund, please refer to the explanatory memorandum of the Fund. Investors should also read the explanatory memorandum of the Fund for detailed information prior to any subscription. The information contained herein is only a brief introduction to the Fund. Investors should be aware that the price of units may go down as well as up as the investments of the Fund are subject to market fluctuations and to the risks inherent in all investments. Past performance is not indicative of future performance. The Fund has been authorised by the Securities and Futures Commission ("SFC") in Hong Kong.SFC authorisation is not a recommendation or endorsement of a scheme nor does it guarantee the commercial merits of a scheme or its performance. It does not mean the scheme is suitable for all investors nor is it an endorsement of its suitability for any particular investor or class of investors. This material has not been reviewed by the SFC in Hong Kong.

Issuer: BEA Union Investment Management Limited



Scan QR code for fund literature



