

1.BEA Union Investment Hong Kong Dollar (HK\$) Bond Fund (the "Fund") invests in debts or fixed income securities are exposed to interest rates, credit/counterparty, downgrading, sovereign debt and credit rating risks which may adversely affect the price of the debt securities.

2.The Fund is subject to diversification risk with investments in Hong Kong market only and is more volatile than a broad -based fund.

3. The Fund may acquire financial futures contracts for hedging purposes. In an adverse situation, the Fund's use of financial futures contracts may become ineffective in achieving hedging and the Fund may suffer significant losses.

4. Investors should not make an investment decision based solely on this material.

### **OBJECTIVE**

The Fund is to provide investors with long-term capital growth in Hong Kong dollar terms through investing in a portfolio consisting primarily of Hong Kong Dollar denominated interest bearing securities.

# PERFORMANCE

|         | Cumulative Performance % |        |         |         | Calendar Year Performance % |      |      |      | Volatility % |      |                         |
|---------|--------------------------|--------|---------|---------|-----------------------------|------|------|------|--------------|------|-------------------------|
|         | YTD                      | 1 Year | 3 Years | 5 Years | Since<br>Launch             | 2023 | 2022 | 2021 | 2020         | 2019 | 3 Years<br>(Annualised) |
| Class D | 4.6                      | 9.8    | 0.8     | 6.0     | 14.6                        | 6.3  | -8.9 | -0.8 | 6.1          | 3.8  | 4.7                     |

### FUND POSITIONING

• Combine top-down macro-economic analysis for sector

allocation and bottom-up securities selection

• Minimum 70% in Hong Kong dollar denominated securities

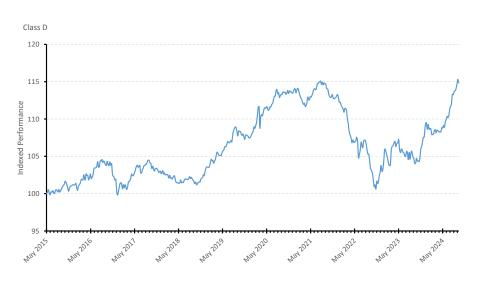
#### **FUND DETAILS**

| Base Currency      | HK\$                     |
|--------------------|--------------------------|
| Management fee     | 1.00% p.a.               |
| Preliminary Charge | Up to 5.00%              |
| Realization Charge | Currently waived         |
| Dealing Frequency  | Daily (HK Business days) |
| Fund Size          | HK\$ 1874 Million        |
|                    |                          |

|         | NAV Per Unit | Launch Date |
|---------|--------------|-------------|
| Class D | HK\$ 114.62  | 14 May 2015 |
|         |              |             |

### CODES

|         | ISIN         | Bloomberg  |
|---------|--------------|------------|
| Class D | HK0000242955 | BEACAPD HK |
|         |              |            |





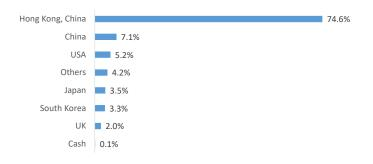
Scan QR code for fund literature



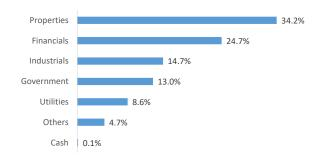
(BEA union Investment) Q



## **GEOGRAPHICAL ALLOCATION - BONDS**



# SECTOR ALLOCATION - BONDS



# **TOP HOLDINGS**

|  | Market           | Weights |
|--|------------------|---------|
| AIA Group Ltd 3.68% 16/01/2031           | Hong Kong, China | 4.7%    |
| Hong Kong Govt Bond 3.74% 12/01/2038     | Hong Kong, China | 4.4%    |
| Urban Renewal Authority 3.45% 27/08/2029 | Hong Kong, China | 3.9%    |
| Hong Kong Govt Bond 3.30% 26/05/2042     | Hong Kong, China | 3.2%    |
| Swire Properties MTN 2.40% 18/06/2027    | Hong Kong, China | 2.9%    |
| Airport Authority 1.95% 20/11/2030       | Hong Kong, China | 2.3%    |
| Hysan MTN Ltd 2.10% 17/03/2025           | Hong Kong, China | 2.2%    |
| BOC Aviation Ltd 3.25% 27/07/2027        | China            | 2.1%    |
| Urban Renewal Authority 3.55% 27/08/2034 | Hong Kong, China | 2.1%    |
| Hysan MTN Ltd 3.66% 28/11/2025           | Hong Kong, China | 1.9%    |

Source: Lipper, BEA Union Investment Management Limited

Performance is calculated in HKD on a NAV to NAV basis. Gross income is re-invested.

Month-end asset mixes may total greater than/less than 100% due to rounding. As such the values of the geographical and section allocation displayed may not total 100%.

# SUMMARY STATISTICS

| Overall Portfolio     |           |  |  |
|-----------------------|-----------|--|--|
| Current Yield         | 3.3%      |  |  |
| Average Credit Rating | A+        |  |  |
| Investment Grade      | 100.0%    |  |  |
| Non-investment Grade  | 0.0%      |  |  |
| Duration              | 3.9 Years |  |  |

Investments in the Fund are subject to investment risks, including the possible loss of the principal amount invested. For full details and risk factors of the Fund, please refer to the explanatory memorandum of the Fund. Investors should also read the explanatory memorandum of the Fund for detailed information prior to any subscription. The information contained herein is only a brief introduction to the Fund. Investors should be aware that the price of units may go down as well as up as the investments of the Fund are subject to market fluctuations and to the risks inherent in all investments. Past performance is not indicative of future performance.

The Fund has been authorised by the Securities and Futures Commission ("SFC") and approved by the Mandatory Provident Fund Schemes Authority in Hong Kong. SFC authorisation is not a recommendation or endorsement of a scheme nor does it guarantee the commercial merits of a scheme or its performance. It does not mean the scheme is suitable for all investors nor is it an endorsement of its suitability for any particular investor or class of investors. This material has not been reviewed by the SFC in Hong Kong.

Issuer: BEA Union Investment Management Limited



Scan QR code for fund literature



